

Scoot to school like a pro

Family guide to a hassle-free school run





Tap on the section below or scroll

THE SERIOUS STUFF

Why get started



Get going

Check your kid's scooter in 7 easy steps



How to do it

• Micro-tips for scooting to school



THE FUN STUFF

Your school trip-ometer









Benefits of scooting to school

An active school run brings many benefits. Here are our top six.

- Build activity into the family's daily routine
 It'll help you meet government guidelines
 which recommend young people aged 5 to 18
 get at least 60 minutes of physical activity
 every day.
- 2 Boost your mental health and wellbeing According to the Mental Health Foundation, physical activity increases mental alertness and helps reduce stress and anxiety.
- Fewer cars means cleaner air
 You experience five times higher pollution levels in a car than on a bike, and three and a half times more than those walking.



Increase road safety awareness early and boost independence

Cycling, walking or scooting to school has long-lasting benefits. It can develop independent travel and create good habits for an active adult life.

- Save a small fortune

 Not only will you be forking out less on petrol, you might also save money on gym fees, leaving you with more cash in your pocket.
- Arrive feeling ready to start the day
 Teachers find that pupils who walk, scoot or
 cycle arrive at school more relaxed and alert
 than those who travel by car.

There are loads more reasons why scooting to school does wonders for the whole family. Want to find out more?

Head to the Sustrans website







Check your kid's scooter in 7 easy steps



Check your kid's scooter in 7 easy steps

Scooting is a brilliant way for anyone of any age to get about. It's fun, healthy, environmentally friendly and inexpensive, and will help get your child moving on the school run.

But, just like a bike, your child's scooter needs some TLC too.

So, get started by following the L check – it's just seven quick checks to ensure your kid's scooter is raring to go.

What you will need:

- 5mm hex/ allen key
- Pair of headset spanners
- Small adjustable spanner for smaller scooters



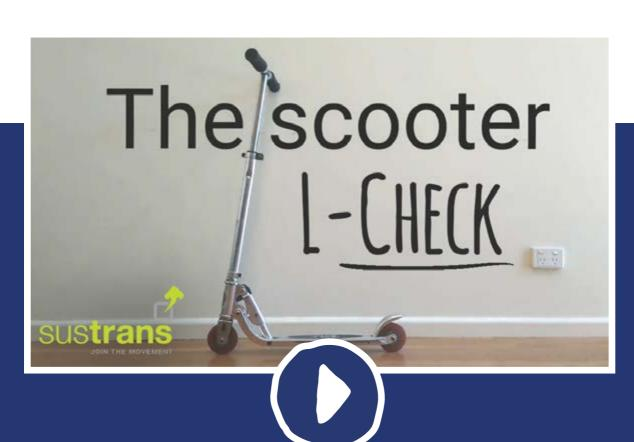
- Check the grips are in good condition and the bar ends are secure.
- 2 For folding scooters, make sure the adjustable handlebars are waist high and clamped tightly shut.
- 3 Ensure the clamps connecting the handlebars to the headset are tight and don't rock back and forth.
- If there is a folding mechanism, check it is fully locked in the riding position and tighten any loose bolts.
- Take a look at the grip tape and replace it if it has worn down.
- 6 Check the brakes work and secure the bolts attached to them.
- Make sure the wheels spin freely and are attached securely.





Check yours and your child's scooter is safe to ride

This handy video will guide you through the 7 step L-check









Micro-tips for scooting to school

Scooting is a fun and active way to beat the traffic when heading to and from school. Not only is it great exercise which will get your child's heart rate up, it's also a form of low impact toning which their legs will love.

So to help get you started with scooting the school run, we've teamed up with Micro Scooters to get their micro-tips for a smooth and safe scoot to school.





5 micro-tips for a smooth and safe scoot to school

Before you set off

Make sure your child has all the right
gear including suitable storage, sensible

footwear, a helmet, lights and a bell.

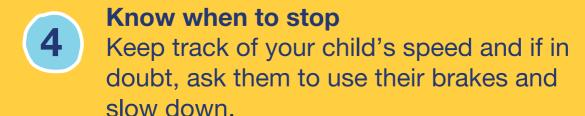
- Never scoot on the road

 Small scooter wheels can catch on drain covers and pot holes so stick to the pavements and away from traffic.
- Stop, look, listen

 Always ensure that your child comes to a complete stop at kerbs and crossings.







Be an A+ Rider

Make sure you all travel at a sensible speed and don't ride too close to pedestrians.





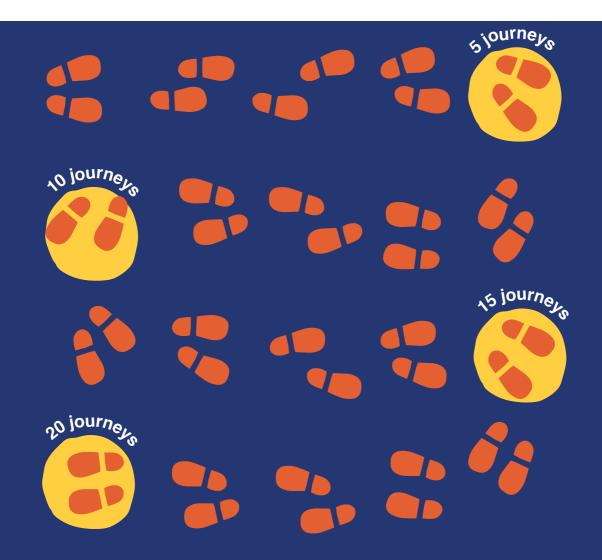




Your school trip-ometer

Use this trip-ometer to count up your active journeys to school.

Download a special certificate for every five journeys that you do together. Can you complete all 20? Click on the yellow markers to download and print each certificate. For added fun, invent your own incentives to treat the family every time you cycle, walk or scoot to school.



Sustrans is the charity making it easier for people to walk and cycle.

We connect people and places, create liveable neighbourhoods, transform the school run and deliver a happier, healthier commute.

Find out more at www.sustrans.org.uk

Follow us on Social media







Photos courtesy of Sustrans, Ellis Parrinder, Jonathan Bewley, Micro Scooters, Ian Rutherford, Paul Tanner, Neil Hanna, Neil Aldridge, Colin Hattersley, Jule Howden, John Morgan, Dominic Alves, Charles Hutchins, Indy, Ching, Colin Gregory, Tony, Luc. T, gailhampshire, Nick, Mark Michaelis, Christine und Hagen Graf, Stig Nygaard, Dun.can, Marc Roberts, NekoJoe, Dan Davison, Martin Pettitt, Tony Austin, Smabs Sputzer (1956-2017), Tomi Tapio K, Nikk, David Fisher, S. Rae, Pete Richman, Tim Parkinson, aaddaamn, Liz West, SevenSeventyFive, Brian Savidge, Stefan/dailyinvention, Leimenide, OakleyOriginals, Valters Krontals.

All activities are undertaken at your own risk and Sustrans cannot be held responsible for accidents or injury resulting from these activities.

Sustrans is a registered charity no. 326550 (England and Wales) SC039263 (Scotland)

© Sustrans 2022

